


MONTHLY MEMBERSHIP PROGRESS REPORT

District 19 B

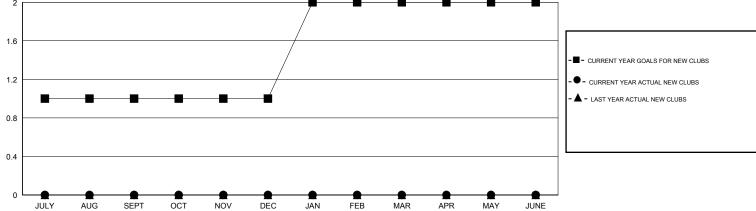
Results as of: 3/31/2017

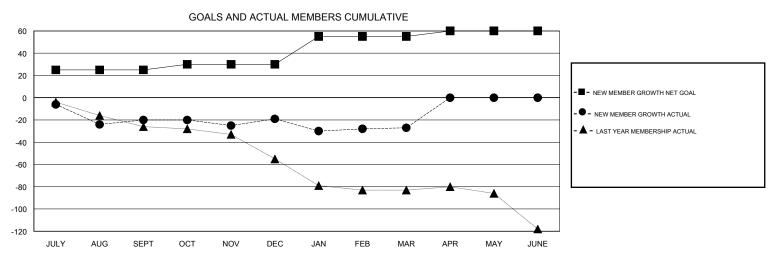


Clubs				Members				
	RESULTS FOR	R 2016-2017		RESULTS FOR 2016-2017				
QUARTER	NEW CLUB GOAL	NEW CLUBS	DROPPED CLUBS	QUARTER	NEW MEMBER GROWTH NET GOAL (not reinstated or transfers)	NEW MEMBER GROWTH ACTUAL (not reinstated or transfers)	DROPPED MEMBERS ACTUAL (including transfers)	
JULY/AUG/SEPT	1	0	1	JULY/AUG/SEPT	25	25	45	
OCT/NOV/DEC	0	0	0	OCT/NOV/DEC	5	20	19	
JAN/FEB/MAR	1	0	0	JAN/FEB/MAR	25	33	41	
APR/MAY/JUNE	0	0	0	APR/MAY/JUNE	5	0	0	



GOALS AND ACTUAL NEW CLUBS CUMULATIVE





DROPPED CLUBS: 1 DROPPED MEMBERS		24 CLUBS OF 34 ADDED 1 OR MORE NEW MEMBERS	GENDER DISTRIBUTION MALE 467 (59.49%) FEMALE 318 (40.51%)		
DECEASED	20	CHCK HERE FOR CHMILLATIVE	TOTAL FAMILY UNIT MEMBERS		162
CLUB CANCELLED 15		CLICK HERE FOR CUMULATIVE MEMBERSHIP DATA	FAMILY MEMBERS PAYING HALF		82
OTHER	70		DUES		02
TOTAL	105				